USD #: D0293

**USD Name:** Quinter Public Schools

County Name: Gove

School Year: 2021



■ Virtual FTE

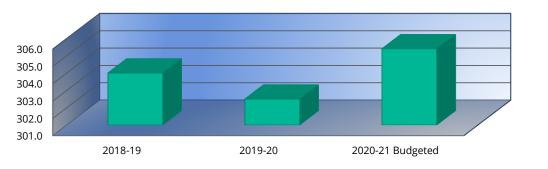
Enrollment

■ FTE Enrollment

(incl. KAMS)

## Full Time Equivalency (FTE) Enrollment\*

	2018-19	2019-20	2020-21 Budgeted
FTE Enrollment (incl. KAMS)	304.0	302.5	305.4
Virtual FTE Enrollment	0.0	0.0	0.0
Total FTE Enrollment	304.0	302.5	305.4

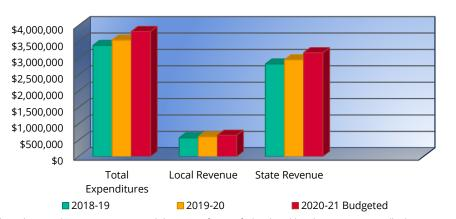


<sup>\*</sup>Includes the 2/20 count.

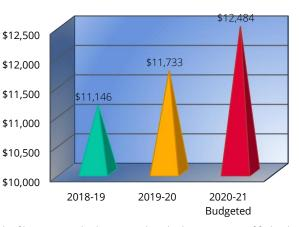
# **General & Supplemental General (06 & 08)**

	2018-19	2019-20	2020-21 Budgeted
*Total Expenditures	\$3,388,374	\$3,549,261	\$3,812,745
Total Expenditures per Pupil	\$11,146	\$11,733	\$12,484
Local Revenue	\$567,879	\$599,388	\$647,944
State Revenue	\$2,820,495	\$2,949,873	\$3,164,801
Federal Revenue	\$0	\$0	\$0

#### **Total Expenditures**



#### **Total Expenditures per Pupil**



<sup>\*</sup>Total Expenditures may not equal the sum of state, federal and local revenue. Typically this is a result of low assessed valuation and/or the large amount of federal property and federal impact aid in some districts.

USD #: D0293

**USD Name:** Quinter Public Schools

County Name: Gove

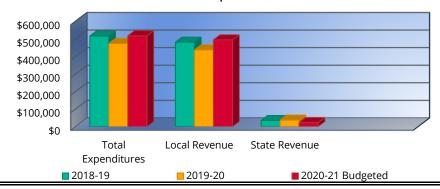
School Year: 2021



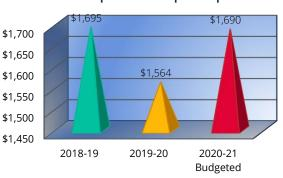
## **Capital Outlay (16)**

	2018-19	2019-20	2020-21 Budgeted
*Total Expenditures	\$515,267	\$473,206	\$516,265
Total Expenditures per Pupil	\$1,695	\$1,564	\$1,690
Local Revenue	\$480,541	\$436,532	\$493,430
	1 100/0 11	1 10 0 70 0 =	4 133/130
State Revenue	,		,

#### **Total Expenditures**



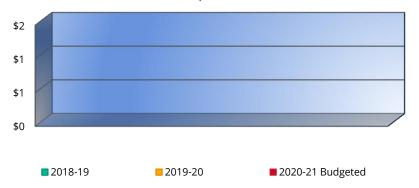
#### Total Expenditures per Pupil



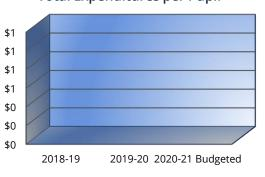
### **Bond & Interest (62 & 63)**

	2018-19	2019-20	2020-21 Budgeted
*Total Expenditures	\$0	\$0	\$0
Total Expenditures per Pupil	\$0	\$0	\$0
Local Revenue	\$0	\$0	\$0
State Revenue	\$0	\$0	\$0
Federal Revenue	\$0	\$0	\$0

#### **Total Expenditures**



#### **Total Expenditures per Pupil**



<sup>\*</sup>Total Expenditures may not equal the sum of state, federal and local revenue. Typically this is a result of low assessed valuation and/or the large amount of federal property and federal impact aid in some districts.

USD #: D0293

**USD Name:** Quinter Public Schools

County Name: Gove

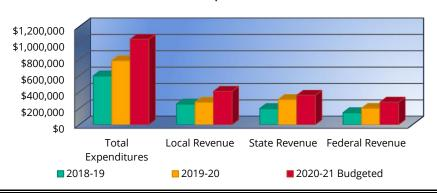
School Year: 2021



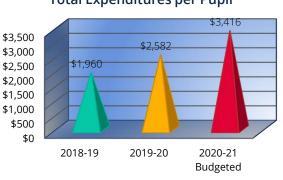
#### **All Other Funds**

	2018-19	2019-20	2020-21 Budgeted
*Total Expenditures	\$595,751	\$781,142	\$1,043,140
Total Expenditures per Pupil	\$1,960	\$2,582	\$3,416
Local Revenue	\$252,268	\$273,749	\$408,029
State Revenue	\$196,775	\$307,649	\$359,372
Federal Revenue	\$146,708	\$199,744	\$275,739

#### **Total Expenditures**



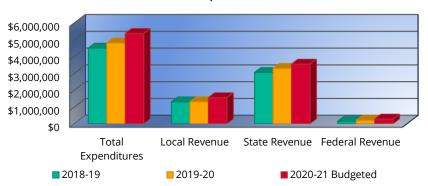
#### Total Expenditures per Pupil



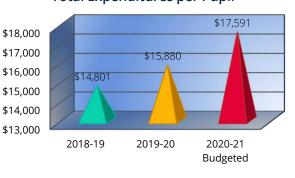
#### **Total of All Funds**

	2018-19	2019-20	2020-21 Budgeted
*Total Expenditures	\$4,499,392	\$4,803,609	\$5,372,150
Total Expenditures per Pupil	\$14,801	\$15,880	\$17,591
Local Revenue	\$1,300,688	\$1,309,669	\$1,549,403
State Revenue	\$3,051,996	\$3,294,196	\$3,547,008
Federal Revenue	\$146,708	\$199,744	\$275,739

#### **Total Expenditures**



#### **Total Expenditures per Pupil**



<sup>\*</sup>Total Expenditures may not equal the sum of state, federal and local revenue. Typically this is a result of low assessed valuation and/or the large amount of federal property and federal impact aid in some districts.

USD #: D0293

**USD Name:** Quinter Public Schools

**County Name:** Gove **School Year:** 2021



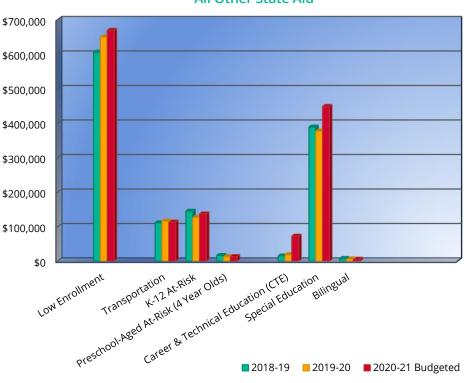
## **State Aid**

	2018-19	2019-20	2020-21 Budgeted
Base State Aid	\$1,230,758	\$1,330,800	\$1,370,700
High Enrollment State Aid	\$0	\$0	\$0
Low Enrollment State Aid	\$605,591	\$649,430	\$668,902
School Facilities State Aid	\$0	\$0	\$0
Transportation State Aid	\$111,206	\$116,223	\$113,311
K-12 At-Risk State Aid	\$144,942	\$126,870	\$137,070
Preschool-Aged At-Risk (4 Year Olds) State Aid	\$16,660	\$13,308	\$13,707
High Density At-Risk State Aid	\$0	\$0	\$0
Career & Technical Education (CTE) State Aid	\$15,411	\$18,631	\$72,647
Special Education State Aid	\$388,572	\$376,883	\$448,418
Bilingual State Aid	\$7,914	\$6,654	\$5,940
Ancillary State Aid	\$0	\$0	\$0
Cost of Living State Aid	\$0	\$0	\$0
Virtual State Aid	\$0	\$0	\$0

#### **BASE State Aid**

# \$1,330,800 \$1,230,758 \$1,230,758 \$9 \$1,230,758 \$9 \$9 \$1,230,758

#### All Other State Aid



USD #: D0293

**USD Name:** Quinter Public Schools

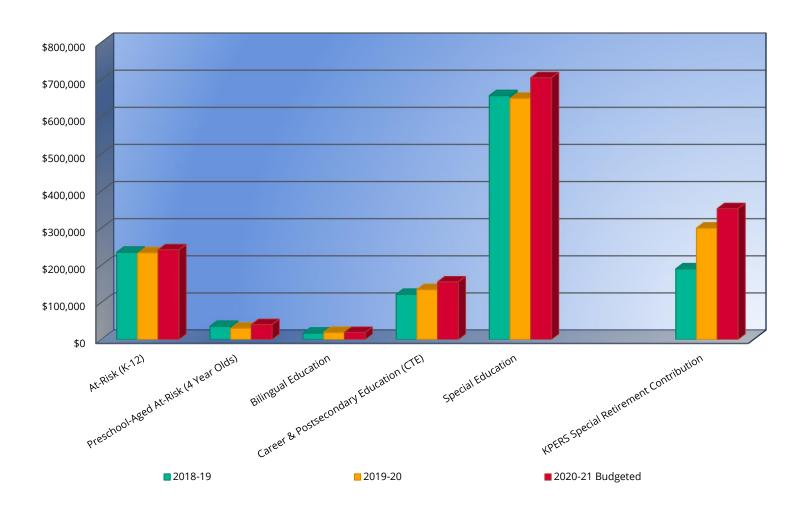
County Name: Gove

School Year: 2021



## **Total Expenditures of Selected Funds**

	2018-19	2019-20	2020-21 Budgeted
At-Risk (K-12) - 13	\$235,000	\$233,395	\$241,500
Preschool-Aged At-Risk (4 Year Olds) - 11	\$35,328	\$30,400	\$40,000
Bilingual Education - 14	\$17,000	\$19,000	\$19,000
Career & Postsecondary Education (CTE) - 34	\$121,615	\$134,411	\$155,000
Special Education - 30	\$656,726	\$649,585	\$705,000
Virtual Education - 15	\$0	\$0	\$0
KPERS Special Retirement Contribution - 51	\$190,202	\$300,070	\$352,342



USD #: D0293

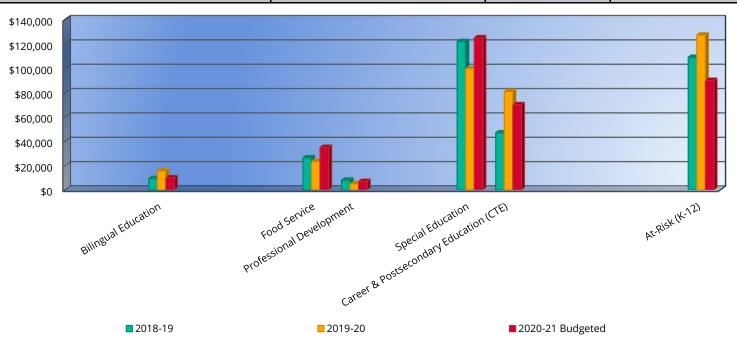
**USD Name:** Quinter Public Schools

County Name: Gove School Year: 2021



## **Supplemental General (08) Transfers**

	2018-19	2019-20	2020-21 Budgeted
Adult Education - 10	\$0	\$0	\$0
Adult Supplemental Education - 12	\$0	\$0	\$0
Bilingual Education - 14	\$9,264	\$15,588	\$10,000
Virtual Education - 15	\$0	\$0	\$0
Driver Training - 18	\$0	\$0	\$0
Extraordinary School Program - 22	\$0	\$0	\$0
Food Service - 24	\$26,355	\$23,335	\$35,000
Professional Development - 26	\$7,956	\$5,024	\$6,973
Parent Education Program - 28	\$0	\$0	\$0
Summer School - 29	\$0	\$0	\$0
Special Education - 30	\$121,845	\$99,497	\$125,000
Career & Postsecondary Education (CTE) - 34	\$46,853	\$80,787	\$70,000
Special Reserve Fund - 47	\$0	\$0	\$0
Special Liability Expense Fund - 42	\$0	\$0	\$0
Textbook & Student Material Revolving - 55	\$0	\$0	\$0
Preschool-Aged At-Risk (4 Year Olds) - 11	\$0	\$0	\$0
At-Risk (K-12) - 13	\$108,899	\$127,225	\$90,000



USD #: D0293

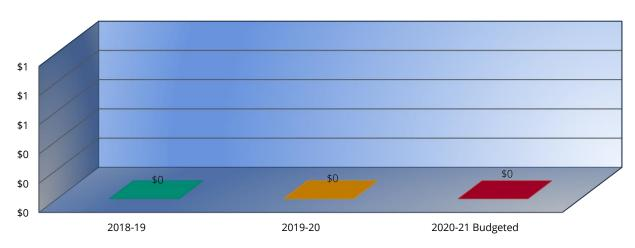
**USD Name:** Quinter Public Schools

County Name: Gove
School Year: 2021



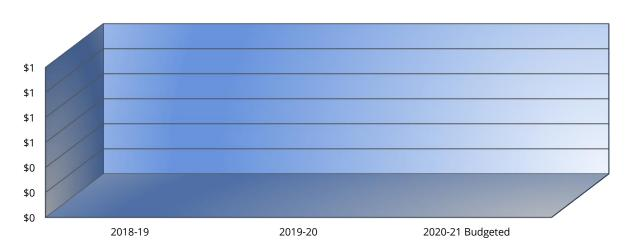
### **Article 6, Section 6 Constitutional Challenge**

	2018-19	2019-20	2020-21 Budgeted
Total Expenditures	\$0	\$0	\$0
Aggregate Expenditures	from 7/1/2010 to 6/30/2020	\$0	



## **General Obligation Bonded Indebtedness**

	2018-19	2019-20	2020-21 Budgeted
Outstanding Principal (July 1)	\$0	\$0	\$0



USD #: D0293

**USD Name:** Quinter Public Schools

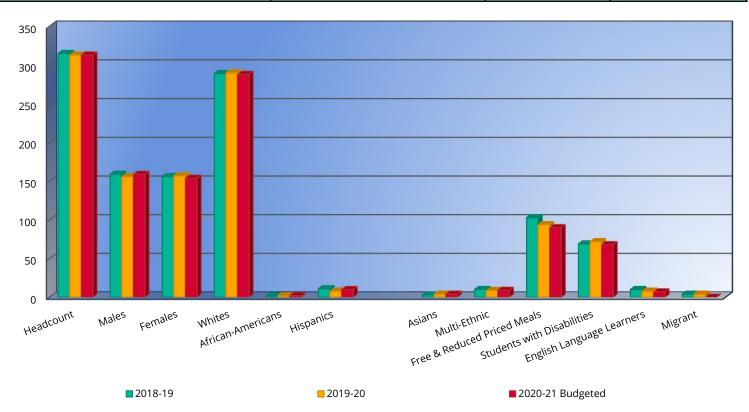
County Name: Gove

School Year: 2021



# **Demographic Headcount**<sup>1</sup>

	2018-19	2019-20	2020-21 Budgeted
Headcount	315	313	313
Males	159	156	159
Females	156	157	154
Whites	289	290	288
African-Americans	2	2	2
Hispanics	11	8	10
American Indian or Alaska Natives	0	0	0
Asians	3	4	4
Multi-Ethnic	10	9	9
Free & Reduced Priced Meals	103	94	90
Students with Disabilities	69	72	68
English Language Learners	10	8	7
Migrant*	4	4	N/A



<sup>1</sup> Demographic Data is unaudited.

<sup>\*</sup>Districts are in the process of submitting Migrant data for the current year.